LIMEKILN



LIMEKILN

See how our spaces work for gatherings big or small. These floorplans show just a few of the ways we can lay out our spaces – please get in touch with the team if you have something specific in mind for your guest numbers.

CAPACITIES








ALDER ROOM - 120 GUESTS

Three long tables, plus six at ends






POPLAR HALL - 198 GUESTS


16 six foot round tables, with a six-person top table. 192 without a top table.






POPLAR HALL - 168 GUESTS

Three long tables, plus six at ends



POPLAR HALL - 156 GUESTS


Three long tables and one adjoining table seating six






GREEN CLUB - 120 GUESTS

Three long tables, plus six at ends



GREEN CLUB - 108 GUESTS

Nine six foot round tables



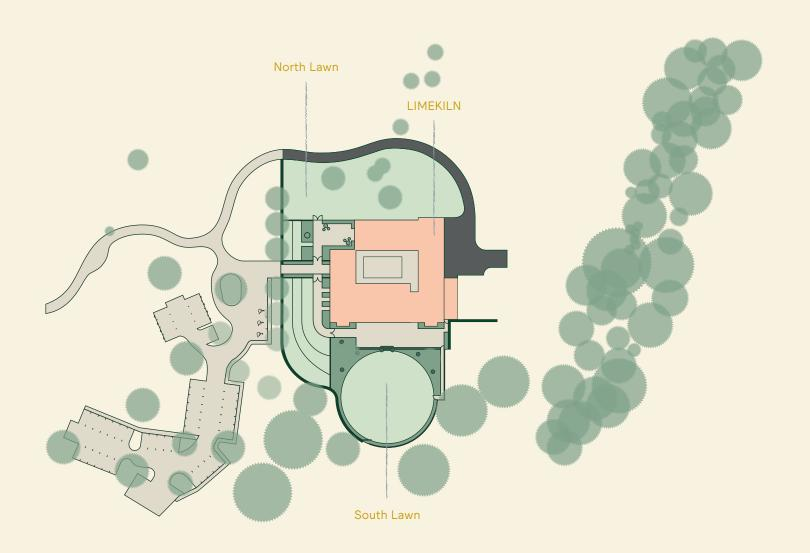


LODGE &

Take a closer look at our setting and spaces

GROUNDS

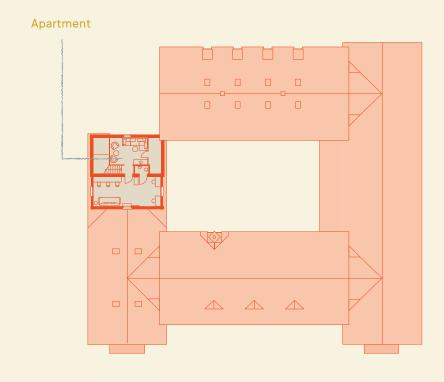
LODGE & GROUNDS



GROUND FLOOR

FIRST FLOOR





GET IN TOUCH

+ + +

Please get in touch with us at hello@limekilnsussex.co.uk to book in for a viewing, or for information on pricing and date availability.

LIMEKILN Eridge, Sussex

@limekilnsussex

